

POLYCRYSTALLINE SOLAR MODULE

The new Q.PRO BFR-G3 is the reliable evergreen for all applications, with a black frame design for improved aesthetics. The third module generation from Q CELLS has been optimised across the board: improved output yield, higher operating reliability and durability, quicker installation and more intelligent design.

INNOVATIVE ALL-WEATHER TECHNOLOGY

- Maximum yields with excellent low-light and temperature behaviour.
- Certified fully resistant to level 5 salt fog

ENDURING HIGH PERFORMANCE

- Long-term Yield Security due to Anti PID Technology¹, Hot-Spot Protect, and Traceable Quality Tra.Q™.
- Long-term stability due to VDE Quality
 Tested the strictest test program.

SAFE ELECTRONICS

- Protection against short circuits and thermally induced power losses due to breathable junction box and welded cables.
- Increased flexibility due to MC4-intermateable connectors.

PROFIT-INCREASING GLASS TECHNOLOGY

- Reduction of light reflection by 50%, plus long-term corrosion resistance due to high-quality
- Sol-Gel roller coating processing.

LIGHTWEIGHT QUALITY FRAME

 Stability at wind loads of up to 5400 Pa with a module weight of just 19 kg due to slim frame design with high-tech alloy.

MAXIMUM COST REDUCTIONS

• Up to 31% lower logistics costs due to higher module capacity per box.

EXTENDED WARRANTIES

 Investment security due to 12-year product warranty and 25-year linear performance warranty².





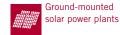




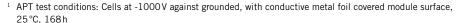


THE IDEAL SOLUTION FOR:










² See data sheet on rear for further information.





ELECTRICAL CHARACTERISTICS								
PERFORMANCE AT STANDARD TEST CONDITIONS (STC: 1000 W/m², 25°C, AM 1.5 G SPECTRUM)¹								
NOMINAL POWER (+5W/-0W)		[W]	255	260	265			
Average Power	P _{MPP}	[W]	257.5	262.5	267.5			
Short Circuit Current	I _{sc}	[A]	8.90	9.09	9.28			
Open Circuit Voltage	V _{oc}	[V]	37.83	38.18	38.52			
Current at P _{MPP}	I _{MPP}	[A]	8.37	8.53	8.69			
Voltage at P _{MPP}	V _{MPP}	[V]	30.77	30.78	30.79			
Efficiency (Nominal Power)	η	[%]	≥15.3	≥15.6	≥15.9			
PERFORMANCE AT NORMAL OPERATING CE	PERFORMANCE AT NORMAL OPERATING CELL TEMPERATURE (NOCT: 800 W/m², 45 ± 3 °C. AM 1.5 G SPECTRUM)²							
NOMINAL POWER (+5W/-0W)		[W]	255	260	265			
Average Power	P _{MPP}	[W]	189.7	193.4	197.1			
Short Circuit Current	I _{sc}	[A]	7.18	7.33	7.48			
Open Circuit Voltage	V _{oc}	[V]	35.22	35.54	35.86			
Current at P _{MPP}	I _{MPP}	[A]	6.56	6.68	6.80			
Voltage at P _{MPP}	\mathbf{V}_{MPP}	[V]	28.92	28.94	28.97			
$^{1} \text{ Measurement tolerances STC:} \pm 3 \% \text{ (P_{mpp}); } \pm 10 \% \text{ (I_{sc}, V_{oc}, I_{mpp}, V_{mpp})} \\ ^{2} \text{ Measurement tolerances NOCT:} \pm 5 \% \text{ (P_{mpp}); } \pm 10 \% \text{ (I_{sc}, V_{oc}, I_{mpp}, V_{mpp})} \\ $								

Q CELLS PERFORMANCE WARRANTY

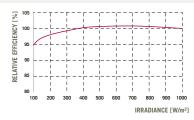
At least 97 % of nominal power during first year. Thereafter max. 0.6 % degradation per year.

At least 92% of nominal power after 10 years.

At least 83% of nominal power after 25 years.

All data within measurement tolerances. Full warranties in accordance with the warranty terms of the Q CELLS sales organisation of your respective country.

PERFORMANCE AT LOW IRRADIANCE



The typical change in module efficiency at an irradiance of 200 W/m² in relation to 1000 W/m² (both at 25 °C and AM 1.5G spectrum) is -2 % (relative).

TEMPEDATIIDE	CUEEEICIENITO	/AT	1000 W/M/2	25°C	A B/I	1.5 G SPECTRUM)
I EIVIT EKAT OKE	COELLIGIEIAIS	(MI	1 0000 44/141 .	ZJ U.	MIVI	I.JU SEEGINUIVI

Temperature Coefficient of \mathbf{I}_{sc}	α	[%/K]	+0.04	Temperature Coefficient of \mathbf{V}_{oc}	β	[%/K]	-0.30
Temperature Coefficient of P _{MPP}	γ	[%/K]	-0.42	NOCT		[° F]	113 ± 5.4 (45 ± 3°C)

PROPERTIES FOR SYSTEM DESIGN						
Maximum System Voltage V _{sys}	[V]	1000 (IEC) / 600 (UL)	Safety Class	II		
Maximum Series Fuse Rating	[A DC]	20	Fire Rating	С		
Max Load (UL) ²	[lbs/ft²]	75 (3600 Pa)	Permitted module temperature on continuous duty	-40°F up to +185°F (-40°C up to +85°C)		
Load Rating (UL) ²	[lbs/ft²]	75 (3600 Pa)	² see installation manual			

QUALIFICATIONS AND CERTIFICATES	PACKAGING INFORMATION	
UL 1703; VDE Quality Tested; CE-compliant;	Number of Modules per Pallet	29
IEC 61215 (Ed.2); IEC 61730 (Ed.1) application class A	Number of Pallets per 53' Container	36
	Number of Pallets per 40' Container	26
C Continue US UL 1703 (254141)	Pallet Dimensions ($L \times W \times H$)	$68.5 \text{in} \times 44.5 \text{in} \times 46.0 \text{in}$ (1740 × 1130 × 1170 mm)
	Pallet Weight	1323 lb (600 kg)

NOTE: Installation instructions must be followed. See the installation and operating manual or contact our technical service department for further information on approved installation and use of this product.

Hanwha Q CELLS USA Corp.

8001 Irvine Center Drive, suite 1250, Irvine CA 92618, USA | TEL +1 848 748 59 96 | FAX +1 949 748 59 84 | EMAIL q-cells-usa@q-cells.com | WEB www.q-cells.us

